



Solid Polymer Electrochemical Gas Sensing Technology

ES1-AG1-10-01
All Gas Sensor
Datasheet



Easy Gas Sensor

ES1-AG1-10 All Gas



Part Number

01-ES1-AG1-10-01

Features

Detects with high selectivity a wide variety of gases

Long lifetime > 3 years

No-poisoning

Typical warm-up time in seconds

Fast response time

nA power consumption

Linear output

No zero line drift

Better signal to noise ratio

₩ Wide temperature range of -40 °C to +55 °C

Excellent sensitivity at low temperatures

No leakage

Small size

RoHS compliant

Typical Applications

Industrial Safety

Leakage Detection

Gas Manufacturing Process Monitoring

Outdoor Air Quality

Emission Monitoring

Sewage/Water Treatment Plant

Biogas

Garbage Disposal

Food Industry

Indoor Air Quality

Sanitary Facilities

Garages

Medical & Health Care



>>> Technical Specifications

Performance

Sensitivity	40 nA/ppm ± 10 nA/ppm *Calibrated with CO Carbon Monoxide		
	55 nA/ppm \pm 15 nA/ppm * Calibrated with C $_4$ H $_8$ Isobuthen		
Zero Current	± 100 nA		
Range	0 - 10 ppm		
Maximum Overload	100 ppm		
Resolution (16Bit ADC)	0.01 ppm		
Response Time	$T_{50} < 10 \text{ s}, \ T_{90} < 30 \text{ s}$		
Repeatability	1 %		
Linearity	Linear		

Environment

Operating Temperature Range	-40 °C to +55 °C
Operating Humidity Range	15-95% RH non-condensing
 Operating Pressure Range	800 to 1200 hPa
Storage Temperature	0 °C to 20 °C (Optimum temp. 4 °C to 6 °C)

Operation

Operating Principle	Amperometric, 3-electrode
Bias Voltage	0 mV
Recommended Load Resistor	100 Ω
Warm-Up Time	< 60 s

Lifetime

Long-Term Drift *	< 5 %/year
Expected Lifetime	> 3 years
Zero Drift in Clean Air	< 1 ppm
Storage Life	12 months
Warranty	12 months

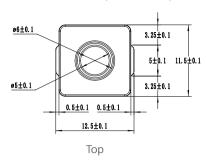
^{*}Note: Long-Term Drift may vary depending on storage conditions and usage.

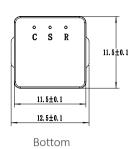
Housing

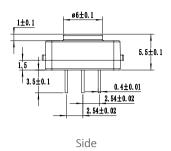
Housing Material	PPO
Weight	< 0.7 g



▶ Dimensions (Unit: mm)







Cross Sensitivity

The "Test Concentration" was used to test the sensor. The "Sensor Reading" applies to the amount of the "Calculated Test Concentration".

Gas	Formula	Test Concentration	Calculated Test Concentration	Sensor Reading
Ethanol (Alcohols)	C ₂ H ₆ O	500 ppm	1 ppm	0.5 ppm
Ammonia	NH₃	20 ppm	1 ppm	0 ppm
Arsine	AsH ₃	10 ppm	1 ppm	4 ppm
Benzene	C ₆ H ₆	-	1 ppm	NE***
Bromine	Br ₂	-	1 ppm	NRE**
Methane	CH ₄	-	1% vol.	0% vol.
Carbon Dioxide	CO ₂	-	10% vol.	0% vol.
Carbon Monoxide	CO	100 ppm	100 ppm	105 ppm
Chlorine	Cl ₂	-	1 ppm	NRE**
Chlorine Dioxide	CIO ₂	-	1 ppm	NRE**
Diborane	B ₂ H ₆	-	1 ppm	PRE*
Ethylene	C ₂ H ₄	10 ppm	1 ppm	0 ppm
ETO Ethylene Oxide	C ₂ H ₄ O	10 ppm	1 ppm	0.33 ppm
Hydrazine	N_2H_4	-	1 ppm	PRE*
Hydrogen	H ₂	500 ppm	2000 ppm	625 ppm
Hydrogen Chloride	HCl	=	1 ppm	NRE**
Hydrogen Cyanide	HCN	10 ppm	1 ppm	0.8 ppm
Hydrogen Fluoride	HF	-	1 ppm	NRE**
lodine	l ₂	-	1 ppm	NRE**
Nitric Oxide	NO	-	5 ppm	PRE*
Nitrogen Dioxide	NO ₂	10 ppm	1 ppm	-1.2 ppm
Ozone	O ₃	0.755 ppm	1 ppm	-0.5 ppm
Phosphine	PH₃	5 ppm	1 ppm	3.9 ppm
Silane	SiH ₄	-	1 ppm	PRE*
Sulfur Dioxide	SO ₂	10 ppm	1 ppm	0.6 ppm
Isopropanol	C₃H ₈ O	-	1 ppm	PRE*
Formaldehyde	НСНО	-	1 ppm	PRE*
Dimethyl Disulfide	C ₂ H ₆ S ₂	-	1 ppm	PRE*
Methanol	CH₃OH	=	1 ppm	PRE*



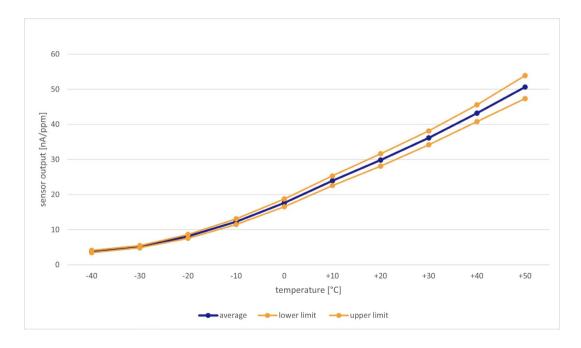
Gas	Formula	Test Concentration	Calculated Test Concentration	Sensor Reading
Gasoline Volatilization	-	-	1 ppm	PRE*
Dining Lampblack	-	-	1 ppm	PRE*
Trimethylamine	C_3H_9N	=	1 ppm	PRE*
Fluorine	F_2	=	1 ppm	NRE**
Hydrogen Bromide	HBr	=	1 ppm	NRE**
Dichlormethane	CH_2CI_2	=	1 ppm	NRE**
Tetrahydrothiophene	C ₄ H ₈ S	=	1 ppm	PRE*
Hydrocarbons (unsaturated)	-	-	1 ppm	NE***
Germane	GeH₄	=	1 ppm	PRE*

^{*} Positive Reading Expected

Note:

- 1) The above interference factors may vary due to different sensors and service life, please refer to the actual test results.
- 2) This table is not complete for all cross gases. Please contact us for other gases.
- 3) The above parameters are the test results at a temperature of 25 °C, a relative humidity of 50% RH and a normal pressure environment. The performance of the sensor varies under different environmental conditions. If you have any questions, please contact us.
- 4) The above cross interferences are represented by a low concentration of the gas.

>>> Temperature Curve



^{**} Negative Reading Expected

^{***} Not Expected



Disclaimer

The EC Sense performance data stated above is based on data obtained under test conditions using the EC Sense gas distribution system and AQS test software. In the interest of continuous product improvement, EC Sense reserves the right to change design features and specifications without notice. We are not responsible for any loss, injury or damage caused by this. EC Sense assumes no responsibility for any indirect loss, injury or damage resulting from the use of this document, the information contained therein or any omissions or errors herein. This document does not constitute an offer to sell. The data it contains are for informational purposes only and cannot be considered a guarantee. Any use of the given data must be evaluated and determined by the user to comply with federal, state and local laws and regulations. All specifications outlined are subject to change without notice.



Warning

EC Sense sensors are designed for use in a variety of environmental conditions. However, due to the principles and characteristics of solid polymer electrochemical sensors and to ensure normal use, users must strictly follow this article during storage, assembly and operation of the module. Avoid cleaning the sensors with alcohol, acetone or other strong solvents. General-purpose PCB circuit board application methods and illegal applications or violation of the application will not be covered by the warranty. Although our products are highly reliable, we recommend checking the module's response to the target gas prior to utilization to ensure on-site use. At the end of the product's service life, please do not discard any electronics in the domestic waste, instead follow the local governments electronic waste recycling regulations for disposal.



Business Centre Europe and the rest of the world

EC Sense GmbH
Wangener Weg 3
82069 Hohenschäftlarn, Germany
Tel: +49(0)8178-99992-10 Fax: +49(0)8178-99992-11
Email: office@ecsense.com

Email. Office@ecsense.com

www.ecsense.com

Business Centre

Ningbo AQSystems Technology Co., Ltd. 6 Building, Zhong Wu Technology Park No.228, Jin Gu North Road, Yinzhou District NingBo, Zhejiang Provence, P.R. China Post Code: 315100 Tel: +86(0)574 88097236, 88096372

Email: info@aqsystems.cn

Linani into & aqsystemsiei

www.ecsense.cn