



Electrochemical 3-Electrode Sensor

EC4-HF-10-01

Hydrogen Fluoride Gas Sensor Datasheet



Easy Gas Sensor

EC4-HF-10 Hydrogen Fluoride Gas



>>> Part Number

01-EC4-HF-10-01

Features

- Detects with high selectivity a wide variety of gases
- Double sealed housing for advanced leakage protection
- Stable zero
- Linear output
- High sensitivity
- nA power consumption
- ₩ Wide operation temperature range of -20 °C to +55 °C
- Typical warm-up time in minutes
- RoHS compliant

Typical Applications

- Industrial Safety
- Leakage Detection
- Emission Monitoring
- Semiconductor Industry
- Power Transformer
- Glass Manufacturing
- Warehouse Logistics Monitoring



>>> Technical Specifications

Performance

Sensitivity	-350 nA/ppm ± 250 nA/ppm		
Zero Current	± 100 nA		
Range	0 - 10 ppm		
Maximum Overload	20 ppm		
Resolution (16Bit ADC)	< 0.1 ppm		
Response Time	T ₅₀ < 40 s, T ₉₀ < 80 s		
Repeatability	2 %		
Linearity	Linear		

Environment

Operating Temperature Range	-20 °C to +55 °C
Operating Humidity Range	15-95% RH non-condensing
Operating Pressure Range	800 to 1200 hPa
Storage Temperature	0 °C to 20 °C (Optimum temp. 4 °C to 6 °C)

Operation

Operating Principle	Amperometric
Bias Voltage	0 mV
Recommended Load Resistor	100 Ω
Warm-Up Time	< 60 s

Lifetime

Long-Term Drift *	< 5 %/year
Expected Lifetime	> 2 years
Zero Drift in Clean Air	< 1 ppm
Storage Life	6 months
Warranty	12 months

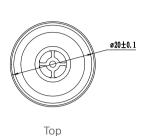
^{*}Note: Long-Term Drift may vary depending on storage conditions and usage.

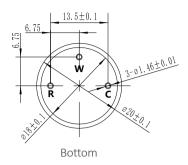
Housing

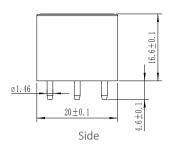
Housing Material	ABS
Weight	< 8 g



Dimensions (Unit: mm)







Cross Sensitivity

The "Test Concentration" was used to test the sensor. The "Sensor Reading" applies to the amount of the "Calculated Test Concentration".

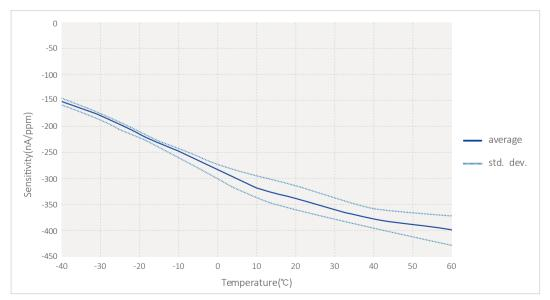
Gas	Formula	Test Concentration	Calculated Test Concentration	Sensor Reading
Methane	CH ₄	-	1% vol.	0% vol.
Carbon Dioxide	CO ₂	-	10% vol.	0% vol.
Hydrogen Fluoride	HF	-	1 ppm	1 ppm
Fluorine	F_2	-	1 ppm	PRE*
Hydrogen Bromide	HBr	-	1 ppm	PRE*

^{*}Positive Reading Expected

Note

- 1) The above interference factors may vary due to different sensors and service life, please refer to the actual test results.
- 2) This table is not complete for all cross gases. Please contact us for other gases.
- 3) The above parameters are the test results at a temperature of 25 °C, a relative humidity of 50% RH and a normal pressure environment. The performance of the sensor varies under different environmental conditions. If you have any questions, please contact us.
- 4) The above cross interferences are represented by a low concentration of the gas.

>>> Temperature Curve





Disclaimer

The EC Sense performance data stated above is based on data obtained under test conditions using the EC Sense gas distribution system and AQS test software. In the interest of continuous product improvement, EC Sense reserves the right to change design features and specifications without notice. We are not responsible for any loss, injury or damage caused by this. EC Sense assumes no responsibility for any indirect loss, injury or damage resulting from the use of this document, the information contained therein or any omissions or errors herein. This document does not constitute an offer to sell. The data it contains are for informational purposes only and cannot be considered a guarantee. Any use of the given data must be evaluated and determined by the user to comply with federal, state and local laws and regulations. All specifications outlined are subject to change without notice.

Warning

EC Sense sensors are designed for use in a variety of environmental conditions. However, due to the principles and characteristics of electrochemical sensors and to ensure normal use, users must strictly follow this article during storage, assembly and operation of the module. Avoid cleaning the sensors with alcohol, acetone or other strong solvents. General-purpose PCB circuit board application methods and illegal applications or violation of the application will not be covered by the warranty. Although our products are highly reliable, we recommend checking the module's response to the target gas prior to utilization to ensure on-site use. At the end of the product's service life, please do not discard any electronics in the domestic waste, instead follow the local governments electronic waste recycling regulations for disposal.



Business Centre Europe and the rest of the world

EC Sense GmbH Wangener Weg 3 82069 Hohenschäftlarn, Germany Tel: +49(0)8178-99992-10 Fax: +49(0)8178-99992-11 Email: office@ecsense.com

www.ecsense.com

Business Centre

Ningbo AQSystems Technology Co., Ltd. 6 Building, Zhong Wu Technology Park No.228, Jin Gu North Road, Yinzhou District NingBo, Zhejiang Provence, P.R. China Post Code: 315100 Tel: +86(0)574 88097236, 88096372

Email: info@aqsystems.cn

www.ecsense.cn